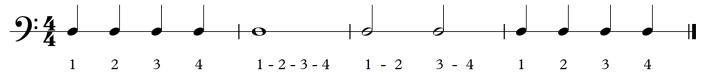
INSTRUCTIONS:

Make sure the student is comfortable and relaxed. Evaluate their performance on the test as well as their overall improvement over the duration of the course. Space is provided for instructional feedback for each test excerpt. Be constructive and complimentary in your comments.

1A

Clap the following rhythm.



Comments:

Mark ____/10

1B

Sing the first five notes of the major scale, ascending and descending, using solfege.



Comments:

Mark _____/!

Sing the following example using solfege.



Comments:		

Mark ____/10

1D

Sing the following example using solfege.



Lomments:			

Mark ____/5

Overall Improvement Mark _____/20

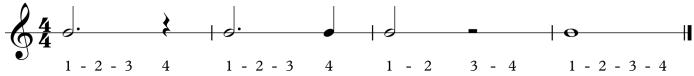
Mark ____/50 Final Mark

INSTRUCTIONS:

Make sure the student is comfortable and relaxed. Evaluate their performance on the test as well as their overall improvement over the duration of the course. Space is provided for instructional feedback for each test excerpt. Be constructive and complimentary in your comments.

2A

Clap the following rhythm.



Comments:


Mark ____/10

2B

Sing the major scale, ascending and descending, using solfege.




Comments:



Mark ____/5

Sing the following example using solfege.



Comments.		

Mark ____/10

2D

Sing the following example using solfege.



Comments:

Lomments.			

Mark ____/5

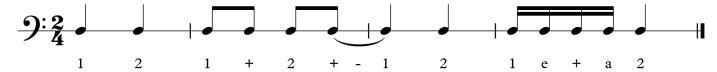
Overall Improvement Mark _____/20

INSTRUCTIONS:

Make sure the student is comfortable and relaxed. Evaluate their performance on the test as well as their overall improvement over the duration of the course. Space is provided for instructional feedback for each test excerpt. Be constructive and complimentary in your comments.

3A

Clap the following rhythm.




Comments:




Mark ____/10

3B

Sing a major triad, ascending and descending, using solfege.




Comments:



Mark ____/5

Sing the following example using solfege.



Comments:

Comments.		


Mark ____/10

3D

Sing the following example using solfege.



Comments:



Mark ____/5

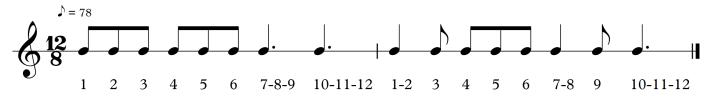
Overall Improvement Mark _____/20

INSTRUCTIONS:

Make sure the student is comfortable and relaxed. Evaluate their performance on the test as well as their overall improvement over the duration of the course. Space is provided for instructional feedback for each test excerpt. Be constructive and complimentary in your comments.

4A

Clap the following rhythm.



C	0	m	ım	ne	n	ts	,
_	_						


Lomments:			

Mark ____/10

4B


Sing a major arpeggio, ascending and descending, using solfege.

Comments:



Mark /5

Sing the following example using solfege.




	_	m	m	\sim	nt	-
ι.	u			\leftarrow	ш	> .

_	omments.
Γ	
П	
П	
П	
П	
П	
П	
П	
П	
П	
П	
П	
П	
П	
1	
L	


Mark ____/10

4D

Sing the following example using solfege.



Comments:



Mark ____/5

Overall Improvement Mark ____/20

Final Mark Mark ____/50

INSTRUCTIONS:

Make sure the student is comfortable and relaxed. Evaluate their performance on the test as well as their overall improvement over the duration of the course. Space is provided for instructional feedback for each test excerpt. Be constructive and complimentary in your comments.

5A

Clap the following rhythm.




Comments:

Mark ____/10

5B


Sing a major scale, ascending and descending, using solfege.

Comments:



Mark ____/5

Sing the following example using solfege.



Comments

Comments.					
	_	-	-	-	

Mark ____/10

5D

Sing the following example using solfege.



Comments:

comments.	

Mark ____/5

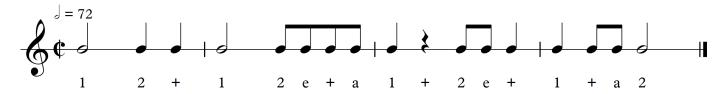
Overall Improvement Mark _____/20

INSTRUCTIONS:

Make sure the student is comfortable and relaxed. Evaluate their performance on the test as well as their overall improvement over the duration of the course. Space is provided for instructional feedback for each test excerpt. Be constructive and complimentary in your comments.

6A

Clap the following rhythm.



C -			_		4 -	
10	m	m	\boldsymbol{D}	n	TC	•
Co			C		LJ	

Mark ____/10

6B


Sing a harmonic minor scale, ascending and descending, using solfege.

Comments:



Mark /5

Sing the following example using solfege.



Comments:

commicnes.			

Mark ____/10

6D

Sing the following example using solfege.



Comments:

Mark _____/5

Overall Improvement Mark _____/20