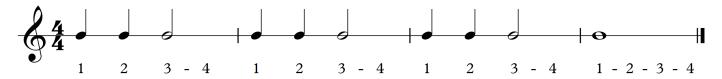
Vocal Course Placement Test

INSTRUCTIONS:

Ask each student how much experience they have singing in a choir or as a soloist. Start at the beginning and have them clap and sing as many of the test excerpts as they can. If the student completes an excerpt confidently, they should be placed in the following level. For example, a student that adequately completes excerpts **2A** and **2B** should be placed in Level 3.

1A

Clap the following rhythm.



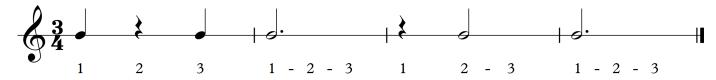
1B

Sing the following example using solfege.




2A

Clap the following rhythm.



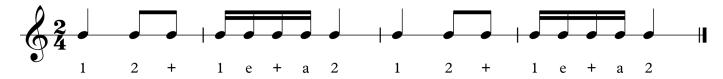
2B

Sing the following example using solfege.



3A

Clap the following rhythm.



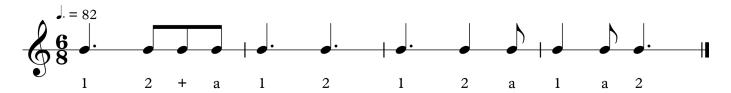
3B

Sing the following example using solfege.




4A

Clap the following rhythm.



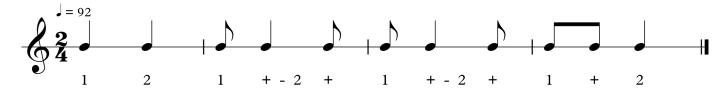
4B

Sing the following example using solfege.




5A

Clap the following rhythm.



5B

Sing the following example using solfege.



6A

Clap the following rhythm.



6B

Sing the following example using solfege.



C_{C}	m	m	ρ	n	tc	•

Commi	11163.			
I				

Recommended Level:_____