VOCAL COURSE

STUDENT WORKBOOK







Table of Contents

Lesson	Page	Material
1.1	1	Introduction to Solfege Whole, Half and Quarter Notes
1.2	3	More on <i>do, re</i> and <i>mi</i>
1.3	5	Steps versus Skips; do, mi and sol
1.4	7	More on fa
1.5	9	Review
Appendix 1	11	Performance Solo
Appendix 2	13	Additional Information for Students

This course is designed to be used as an individual instructional study guide, as well as a class learning tool. Each lesson should take approximately 35 - 45 minutes including teaching and practice time. The suggested times are a guideline only. Not everyone will progress at the same pace. This student exercise book should be used in conjunction with the Instructor's Guide.

Each student should take a placement test before being placed in a level. After a student completes a level, there is a separate final test that should be completed and passed before moving on to the next level. Be sure you have these materials.

In addition, the Vocal Course is designed as a companion to the Music Theory Course developed by Music and Arts Ministries of the Canada and Bermuda Territory. It can be found at https://salvationist.ca/sacbmam. Students should utilize the music theory books to help advance their knowledge of music-making.

Produced by The Salvation Army Music and Arts Ministries Canada & Bermuda Territory

1st Edition Copyright 2019 The Salvation Army Canada and Bermuda Territory 2 Overlea Blvd. Toronto ON M4H 1P4 https://salvationist.ca/sacbmam

Original Author: Glenda Crawford Contributor: Heather Osmond Content Editors: Craig Lewis, Rachel Ewing Design: Simon Gough

Canon



Rhythm

Each of these notes has a different length. Here's how you count them:

1. Listen as your instructor claps a rhythm. Then you clap the rhythm back.

Melody


Major scale: formed by notes in a specific order, covering an **octave**.

Octave: the shortest distance between two notes of the same letter name (i.e., C to C, G to G)

Solfege: a system where each note of the scale is given a different syllable:

Pronunciation: doh – ray – mee – fah – soh – lah – tee – doh







Performance

God Made the Flowers


Words by Evelyn Pulkin, Lori Pulkin and Katie Pulkin Music by Evelyn Pulkin Used by kind permission of The Salvation Army USA Southern Territory

**See Appendix 1 (p. 11) for music.

Canon



Rhythm



1.



2.











Performance

**See Appendix 1 (p. 11)

For Fun

Martin met a mob of marching munching monkeys.

Canon



Rhythm

1.

1. Sing the first five notes of the major scale using solfege.

Steps: one note to the very next note.

Skip: when two notes have a note in between them. We skip over the note.



Performance

**See Appendix 1 (p. 11)

Canon



Rhythm

1. Listen as your instructor claps a rhythm. Then you clap it back.

2.

1. Sing the first five notes of the major scale, ascending and descending, using solfege.

2.











Performance

**See Appendix 1 (p.11)

For Fun

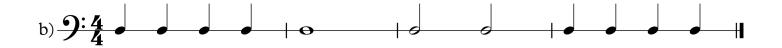
Pop dropped the slop mop by the puddle of glop when the cop stopped to hop.

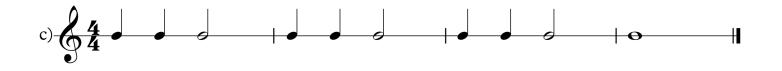
Canon

Sing both canons from previous lessons (p. 1 and p. 5). Try each of them at different speeds and as a round.

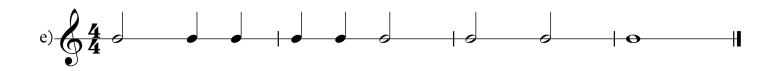
Rhythm














1. Sing the first five notes of the major scale, ascending and descending, using solfege.

Dynamics: how loud or soft the notes are sung or played

Forte (**f**): loud **Piano (P**): soft

Mezzo forte (*mf* : medium loud Mezzo piano (*mp* : medium soft



Performance

**See Appendix 1 (p. 11)

Appendix 1

God Made the Flowers

Evelyn Pulkin, Lori Pulkin, & Katie Pulkin

Evelyn Pullan







Q 2016 Evolyo Politic All rights recovered. Usual by parameters.







Appendix 2

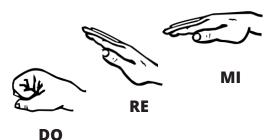
Additional Information for Students

Learning to sing can be a fun and rewarding experience. The following are tips to help improve your singing.

Curwen Hand Signs

The Curwen hand signs can accompany the solfege system. Hand signs give a physical placement for vocal pitches that helps with memory and singing on pitch. The low "do" begins at your midsection. Each pitch is then above the previous one. The upper "do" is at eye level.

FA



Song Examples for Various Intervals

SOL

Interval	Ascending	Descending
Minor 2nd	Theme from Jaws	Joy to the World
Major 2nd	Happy Birthday	Mary Had a Little Lamb
Minor 3rd	O Canada	Frosty the Snowman
Major 3rd	When the Saints Go Marching In	Swing Low, Sweet Chariot
Perfect 4th	Amazing Grace	O Come, All Ye Faithful
Tritone	The Simpsons Theme Song	
Perfect 5th	Twinkle Twinkle Little Star	Theme from The Flintstones
Minor 6th	The Entertainer	Theme from Love Story
Major 6th	My Bonnie Lies Over the Ocean	Nobody Knows the Trouble I've Seen
Minor 7th	Somewhere (from West Side Story)	
Major 7th		
Octave	Somewhere Over the Rainbow	

DO'